

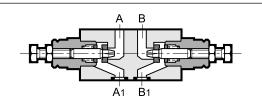


MERS FLOW RESTRICTOR VALVE SERIES 50

MODULAR VERSION ISO 4401-03 (CETOP 03)

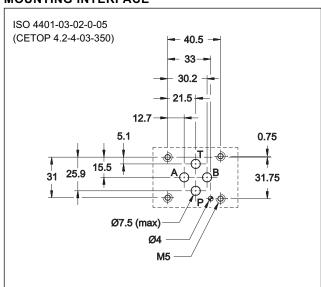
p max 350 barQ max (see table of performances)

OPERATING PRINCIPLE



- This is a non-compensated flow control valve with a check valve for reverse free flow. It is made in the modular version and with mounting surface according to the ISO 4401 (CETOP RP 121 H) standards; it can be assembled quickly without use of pipes, but using only suitable tierods or bolts, thus forming compact modular groups.
- It is also available as a reversible valve (G* versions).
 Meter-in or meter-out control depending on the way of assembly the valve on the OR subplate.
- All the configurations have an incorporated check valve that allows reverse free flow (cracking pressure of 0,5 bar).
- It is normally supplied with a hexagonal head adjustment screw.

MOUNTING INTERFACE



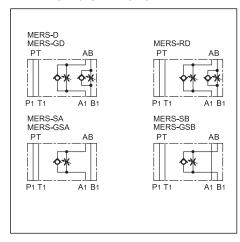
CONFIGURATIONS (see hydraulic symbols table)

- "SA": control of the flow exiting from the actuator on line ${\sf A}$.
- "SB": control of the flow exiting from the actuator on line B.
- "D": Allows an indipendent flow control exiting from the two chambers of the actuator. (Standard)
- "RD": Allows an indipendent flow control entering in the two chambers of the actuator.
- "G*": Reversible valve. See at par. 1

PERFORMANCES (measured with mineral oil of viscosity 36 cSt at 50°C)

Maximum operating pressure Check valve cracking pressure	bar	350 0,5
Maximum flow rate in the controlled lines Maximum flow rate in the free lines Min. controlled flowrate with Δp 10 bar	l/min	50 75 ≤0,060
Ambient temperature range	°C	-20 / +50
Fluid temperature range	°C	-20 / +80
Fluid viscosity range	cSt	10 ÷ 400
Fluid contamination degree	According to ISO 4406:1999 class 20/18/15	
Recommended viscosity	cSt	25
Mass	kg	1,3

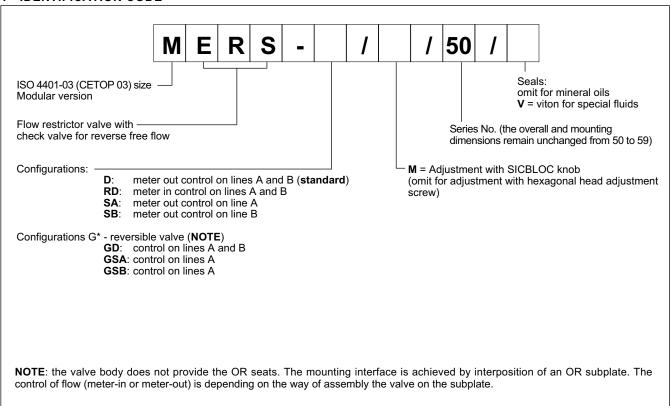
HYDRAULIC SYMBOLS



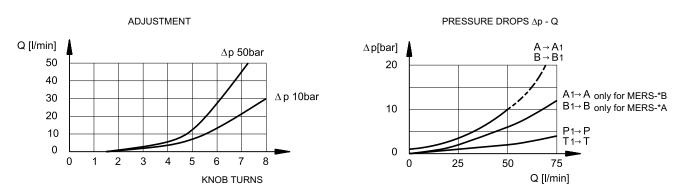
64 200/112 ED **1/4**



1 - IDENTIFICATION CODE



2 - CHARACTERISTIC CURVES (values obtained with viscosity of 36 cSt at 50°C)



3 - HYDRAULIC FLUIDS

Use mineral oil-based hydraulic fluids HL or HM type, according to ISO 6743-4. For these fluids, use NBR seals. For fluids HFDR type (phosphate esters) use FPM seals (code V). For the use of other kinds of fluid such as HFA, HFB, HFC, please consult our technical department. Using fluids at temperatures higher than 80 °C causes a faster degradation of the fluid and of the seals characteristics.

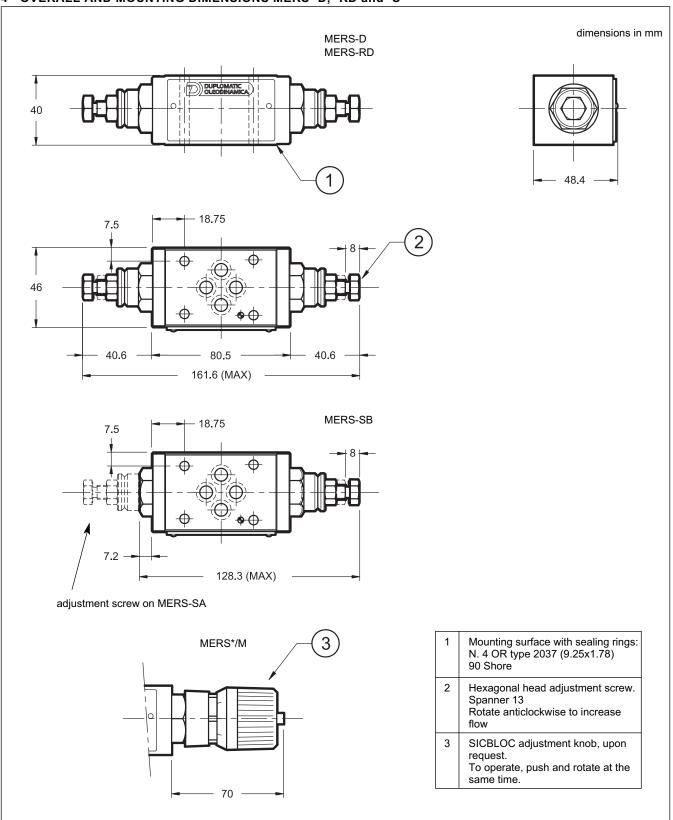
The fluid must be preserved in its physical and chemical characteristics.

64 200/112 ED **2/4**



MERS SERIES 50

4 - OVERALL AND MOUNTING DIMENSIONS MERS -D, -RD and -S*

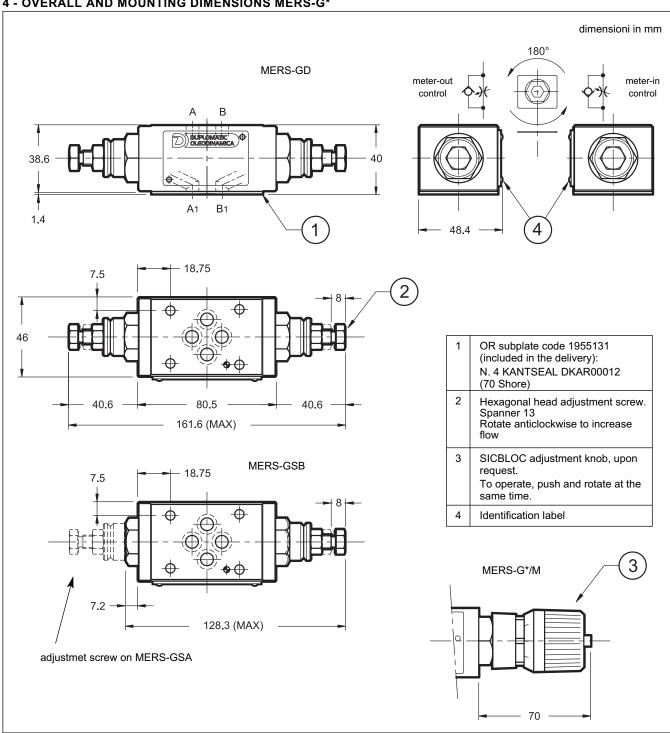


64 200/112 ED 3/4



MERS

4 - OVERALL AND MOUNTING DIMENSIONS MERS-G*





DUPLOMATIC OLEODINAMICA S.p.A.

20015 PARABIAGO (MI) • Via M. Re Depaolini 24

Tel. +39 0331.895.111

Fax +39 0331.895.339

www.duplomatic.com • e-mail: sales.exp@duplomatic.com



Innovative solutions tailored to your requirements:

- Hydraulics, power units and valves
- Pressure test units, high pressure hydraulics
- Production aids, machines

A wide range of excellent products:

- Proportional valves, emergency shut off valves, as well for hazardous areas
- Test couplings, check valves, pressure gauges
- Miniature-air/oil-coolers

Hydraulic components from well-known manufacturers,

- chosen by our high demands
- on quality and delivery reliability!

Repairs and maintenance

- on hydraulic parts and systems
- carried out by our specialists.

Your partner for hydraulics and engineering